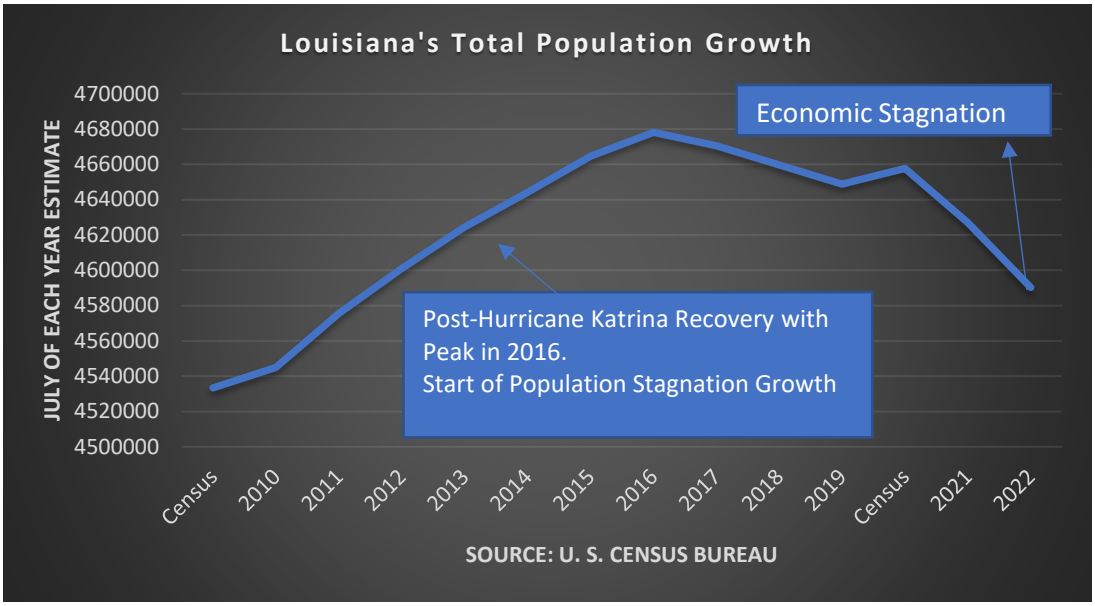
Louisiana's Total Population Growth
JULY OF EACH YEAR ESTIMATE
4700000
4680000
4660000
4640000
4620000
4600000
4580000
4560000
4540000
4520000
4500000
Economic Stagnation
Post-Hurricane Katrina Recovery with Peak in 2016.
Start of Population Stagnation Growth
Census
2010
2011
2012
2013
2014
2015
2016
2017
2018
2019
Census
2021
2022
SOURCE: U. S. CENSUS BUREAU

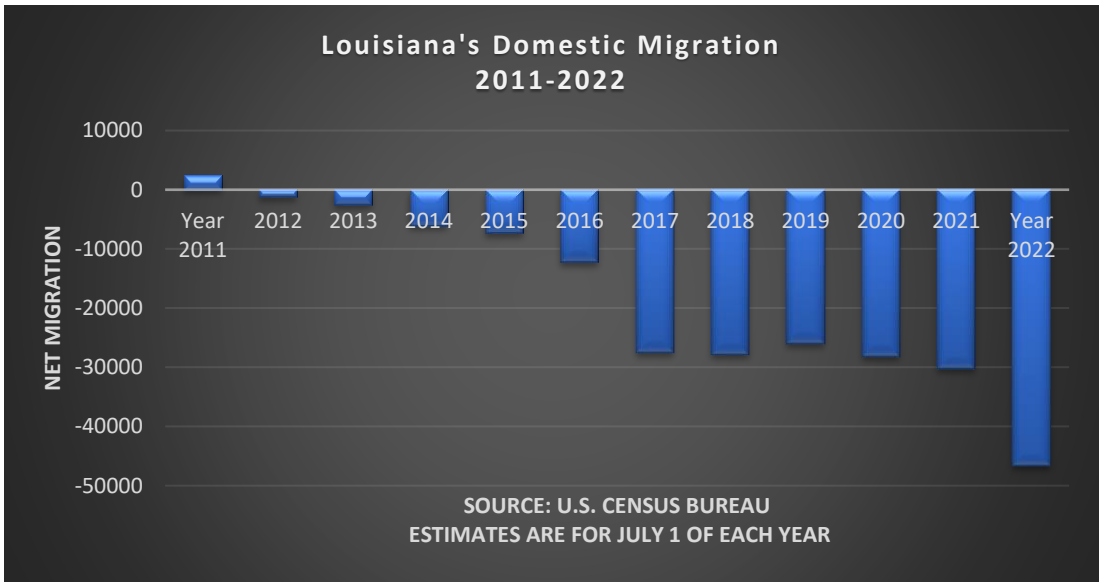
Louisiana's Domestic Migration
2011-2022
NET MIGRATION
10000
0
-10000
-20000
-30000
-40000
-50000
Year 2011
2012
2013
2014
2015
2016
2017
2018
2019
2020
2021
Year 2022
SOURCE: U.S. CENSUS BUREAU
ESTIMATES ARE FOR JULY 1 OF EACH YEAR

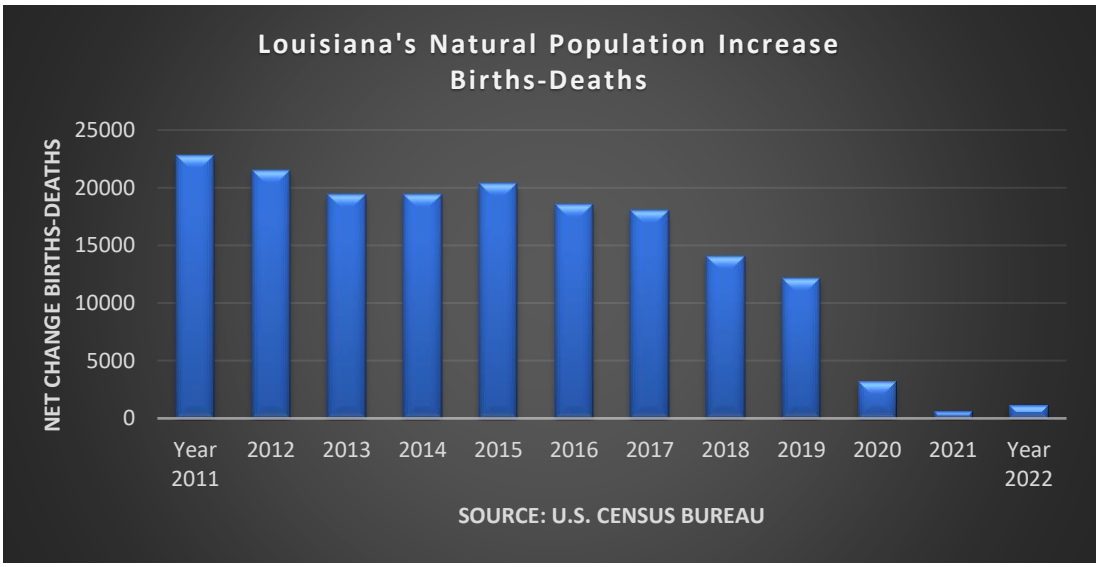
Louisiana's Natural Population Increase
Births-Deaths
NET CHANGE BIRTHS-DEATHS
25000
20000
15000
10000
5000
0
Year 2011
2012
2013
2014
2015
2016
2017
2018
2019
2020
2021
Year 2022
SOURCE: U.S. CENSUS BUREAU